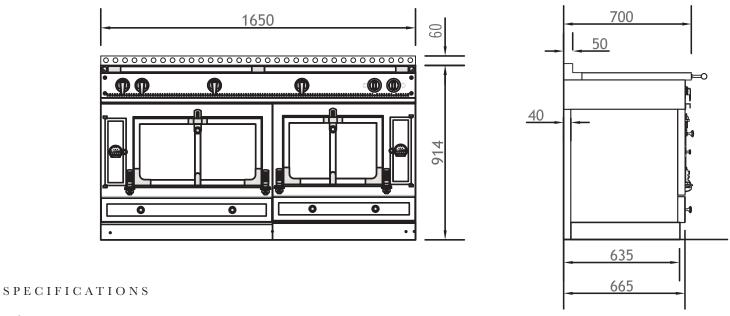
165: G46





The Château 165 is born of a deep love of succulent roasted meats and poultries. At 65", the range features one grand vaulted gas oven and one vaulted electric oven, topped with a choice of five rangetop configurations.



CHÂTEAU 165: **G46**

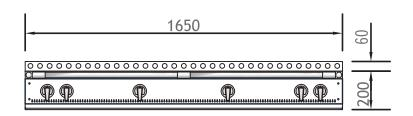
1650 W x 700 D x 920 H (mm) 65.0 W x 27.6 D x 36 H (inches) Approx. 640 lb. uncrated, 1280 lb. crated Choice of 5 top configurations Starting from \$52,700

STANDARD FEATURES INCLUDE:

- 1 Grand Vaulted Gas Oven with Electric Broiler 22.6W x 19.8D x 11.8H 3.1 cubic feet (left)
- 1 Vaulted Electric Oven with Electric Broiler 16.8W x 17.5D x 11.8H 2.0 cubic feet (right)

CHÂTEAU RANGETOP 165: T46

1650 W x 700 D x 200 H (mm) 65.0 W x 27.6 D x 7.9 H (inches) Approx. 290 lb. uncrated, 400 lb. crated Choice of 5 top configurations Starting from \$23,100



LE CHÂTEAU OPTIONS

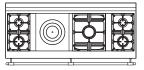
Enamel and Metal Body Options: Château ranges are available in a variety of 48 enamel or metal body finishes, and can also be customized in a one-of-a-kind color. Prices may vary depending on colors selected.

Trim Options: Polished Brass, Brushed Brass, Brushed Stainless Steel, Brushed Nickel, Polished Chrome, Polished Copper, Matte Black, Black Shiny Chrome, Bronze, Brushed Copper and Polished Stainless Steel.

165: G46

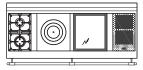
IA CORNUE

RANGETOP CONFIGURATIONS



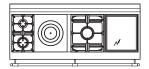
165 US L1

- 2 gas burners (small burner at the back)
- 1 Plaque "French Top" (large)
- 1 maxi burner
- 2 gas burners (small burner at the back)



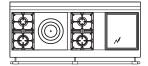
165 US L2*

- 2 gas burners (small burner at the back)
- 1 Plaque "French Top" (large)
- 1 large electric Teppan-Yaki
- 2 induction plates



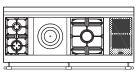
165 US L3

- 2 gas burners (small burner at the back)
- 1 Plaque "French Top" (large)
- 1 maxi burner
- 1 large electric Teppan-Yaki



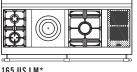
165 US L9

- 2 gas burners (small burner at the back)
- 1 Plaque "French Top" (large)
- 2 gas burners (small burner at the back)
- 1 large electric Teppan-Yaki



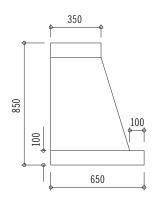
165 US LM*

- 2 gas burners (small burner at the back)
- 1 Plaque "French Top" (large)
- 1 maxi burner
- 2 induction plates



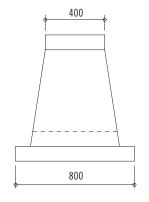
*Induction element incurs an upcharge of \$2,200 per element

CHÂTEAU SERIES HOODS



Standard Configuration Wall Hood

Side View

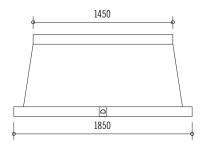


Standard Configuration Island Hood

Side View

Since every installation is unique, Hotte Chateau hoods are sold without a blower system, as a shell-only. Motorized hoods are available for standard wall-mounted Hotte Chateau. Please contact your local HVAC contractor to discuss specific installation requirements. La Cornue does offer standard Chateau hood models with blower option, as noted below. For custom inserts, please inquire with Purcell Murray directly.

Traditional wall mounted hood. Island Hoods are also available. Custom Hoods available by quote. Hood heightmay be increased up to 1500 mm/ 59 inches by adding height to the upper band (total maximum height would be 2250 mm/88.5 inches).



HOTTE GRAND PALAIS 165: H18TO

1850 W x 850 H x 650 D (mm) 72.8 W x 33.5 H x 25.6 D (inches) Shell-Only Starting from \$11,400 Mortorized Hood Starting from \$14,500 Island configuration: H18CO Starting from \$19,600

^{*}Motorized Factory installed blower and liner are available for the Chateau Hotte wall mounted hoods only. Motorized hoods include a 1200 CFM blower for all two oven cookers and a 600 CFM blower for all one oven cookers. They also include, liner, lights, mesh magnetic filters and a remote control.